

7.5 kW



PowerPact™ Residential Standby Generator Air-Cooled Gas Engine

INCLUDES:

- True Power™ Electrical Technology
- Digital LED Controller
- Automatic Transfer Switch with Built-In Priority Load Center
- Rugged Galvanneal Steel Rust Resistant Sound Attenuated Enclosure
- External Main Circuit Breaker and Control Panel Access
- UL 2200 Listed
- Rated for winds up to 180 MPH
- Flexible Fuel Line Connector
- Direct-To-Dirt Composite Mounting Pad
- Natural Gas or LP Gas Operation
- 3 Year Limited Warranty
- Listed and Labeled by the Southwest Research Institute allowing installation as close as 18" (457 mm) to a structure.*

*Must be located away from doors, windows, and fresh air intakes and in accordance with local codes.

https://assets.swri.org/library/DirectoryOfListedProducts/ ConstructionIndustry/973_DoC_204_13204-01-01_Rev8.pdf

Standby Power Rating

Model G006998-1 (Steel - Bisque) - 7.5 kW 60 Hz (Generator with 50 Amp, 8-circuit transfer switch)







FEATURES

- INNOVATIVE DESIGN & PROTOTYPE TESTING are key components of GENERAC'S success in "IMPROVING POWER BY DESIGN." But it doesn't stop there. Total commitment to component testing, reliability testing, environmental testing, destruction and life testing, plus testing to applicable CSA, NEMA, EGSA, and other standards, allows you to choose GENERAC POWER SYSTEMS with the confidence that these systems will provide superior performance.
- O TEST CRITERIA:
 - √ PROTOTYPE TESTED

SYSTEM TORSIONAL TESTED

- ✓ NEMA MG1-22 EVALUATION
 ✓ MOTOR STARTING ABILITY
- TRUE POWER™ ELECTRICAL TECHNOLOGY: Superior harmonics and sine wave form produce less than 5% Total Harmonic Distortion for utility quality power. This allows confident operation of sensitive electronic equipment and micro-chip based appliances, such as variable speed HVAC systems.

- POWERPACTTM: Offers an extreme value for those who desire automatic backup power at the most affordable price.
- SINGLE SOURCE SERVICE RESPONSE from Generac's extensive dealer network provides parts and service know-how for the entire unit, from the engine to the smallest electronic component.
- GENERAC TRANSFER SWITCHES: Long life and reliability are synonymous with GENERAC POWER SYSTEMS. One reason for this confidence is that the GENERAC product line includes its own transfer systems and controls for total system compatibility.



GENERAC® features and benefits

PowerPact™ System - 7.5 kW

Engine

• Generac (OHV) design Maximizes engine "breathing" for increased fuel efficiency. Plateau honed cylinder walls and plasma moly rings helps

the engine run cooler, reducing oil consumption resulting in longer engine life.

Cast iron cylinder walls
 Rigid construction and added durability provide long engine life.

Low oil pressure shutdown system
 Shutdown protection prevents catastrophic engine damage due to low oil.

High temperature shutdown
 Prevents damage due to overheating.

Generator

Revolving field
 Allows for a smaller, light weight unit that operates 25% more efficiently than a revolving armature generator.

Skewed stator
 Produces a smooth output waveform for compatibility with electronic equipment.

Displaced phase excitation
 Maximizes motor starting capability.

Automatic voltage regulation
 Regulates the output voltage to ±5% prevents damaging voltage spikes.

UL 2200 listed
 For your safety.

Transfer Switch

Fully automatic
 Transfers your vital electrical loads to the energized source of power

Remote mounting
 Mounts near your existing distribution panel for simple, low cost installation.

Flush mountable
 Can be installed between studs like a standard electrical panel.

UL listed
 For your safety.

Digital Controls

Multiple LED annunciation
 Provides specific system information without having to open the generator enclosure.

Auto/Off/Manual buttons
 Select the operating mode.

Utility voltage sensing
 Constantly monitors utility voltage, setpoints 65% dropout, 80% pick-up, of standard voltage.

Utility interrupt delay
 Engine warm-up
 Ensures engine is ready to assume the load, setpoint approximately 6 seconds.
 Engine cool-down
 Allows engine to cool prior to shutdown, setpoint approximately 1 minute.

Cold Smart Start
 If the ambient temperature is cold, allows the engine to warm up before load is applied

Seven day exerciser
 Operates engine to prevent oil seal drying and damage between power outages. (Adjustable to bi-weekly or monthly

through the Mobile Link™ system - sold separately)

Smart battery charger
 Maintains battery charge level to ensure starting.

Main line circuit breaker
 Protects generator from overload.

Multiple protection features
 Prevents additional damage from occurring within the generator if a fault condition arises.

Unit

• UL weather protective enclosure Sound attenuated enclosure ensures quiet operation and protection against mother nature. Three panels are remov-

able for easy service and maintenance access.

Enclosed critical grade muffler
 Quiet, critical grade muffler is mounted inside the unit to prevent injuries.

Small, compact, attractive
 Makes for an easy, eye appealing installation, as close as 18" away from a building.

Installation System

• 1 ft (305 mm) flexible fuel line connector Absorbs any generator vibration when connected to rigid pipe.



PowerPact™ System - 7.5 kW

Generator	
Model	G006998-1
Rated Maximum Continuous Power Capacity (LP)	7,500 Watts*
Rated Maximum Continuous Power Capacity (NG)	6,000 Watts*
Rated Voltage	240
Rated Maximum Continuous Load Current – 240 Volts (LP/NG)	31.25 / 25
Main Line Circuit Breaker	35 Amp
Phase	1
Number of Rotor Poles	2
Rated AC Frequency	60Hz
Power Factor	1.0
Battery Requirement (not included)	Group U1, 12 Volts and 300 CCA Minimum
Unit Weight (lb/kg)	280 (127.3)
Dimensions (L x W x H) in/mm	36 x 27 x 25/915 x 676 x 640
Sound output in dB(A) at 23 ft (7 m) with generator operating at normal load**	69
Engine	
Type of Engine	GENERAC OHV
Number of Cylinders	1
Displacement	420 cc
Cylinder Block	Aluminum w/ Cast Iron Sleeve
Valve Arrangement	Overhead Valve
Ignition System	Solid-state w/ Magneto
Governor System	Mechanical
Starter	12 VDC
Oil Capacity Including Filter	Approx. 1.2 qt/1.1 L
Operating rpm	3600
Fuel Consumption	
Natural Gas ft³/hr (m³/hr)	70 (0.07)
1/2 Load	73 (2.07)
Full Load	117 (3.31)
Liquid Propane ft ³ /hr (gal/hr) [l/hr]	31.6 (0.87) [3.29]
1/2 Load	51.6 (1.42) [5.37]
Full Load	, ,, ,

Note: **Fuel pipe must be sized for full load.** Required fuel pressure to generator fuel inlet at all load ranges – 5-7" water column (6-13 mm mercury) for natural gas, 10-12" water column (19-22 mm mercury) for LP gas. For BTU content, multiply ft³/hr x 2500 (LP) or ft³/hr x 1000 (NG). For Megajoule content, multiply m³/hr x 93.15 (LP) or m³/hr x 37.26 (NG)

Controls	
LED Indicators	Simple user interface for ease of operation.
Mode Switch: Auto	Automatic Start on Utility failure. 7 day exerciser.
Off	Stops unit. Power is removed. Control and charger still operate.
Manual/Test (start)	Start with starter control, unit stays on. If utility fails, transfer to load takes place.
Engine Start Sequence	Cyclic cranking: Engine cranks a maximum of five times at factory set intervals and durations
Engine Warm-up	6 sec (30 sec with Cold Smart Start)
Engine Cool-Down	1 min
Starter Lock-out	Starter cannot re-engage until 5 sec after engine has stopped.
2.5 Amp Smart Battery Charger	Standard
Automatic Voltage Regulator	Standard
Automatic Low Oil Level Shutdown	Standard
Overspeed Shutdown	Standard
Underspeed Shutdown	Standard
High Temperature Shutdown	Standard
Overcrank Protection	Standard
Safety Fused	Standard
Wiring Error Detection	Standard
Battery Problem Warning	Standard
Charger Problem Warning	Standard
RPM Sensor Loss Shutdown	Standard
Maintenance Indicators (Indicate Break-in and Regular Maintenance is due)	Standard

^{**}Sound levels are taken from the front of the generator. Sound levels taken from other sides of the generator may be higher depending on installation parameters. Rating definitions - Standby: Applicable for supplying emergency power for the duration of the utility power outage. No overload capability is available for this rating. (All ratings in accordance with BS5514, IS03046 and DIN6271). * Maximum wattage and current are subject to and limited by such factors as fuel BTU/megajoule content, ambient temperature, altitude, engine power and condition, etc.

Maximum power decreases about 3.5 percent for each 1,000 feet (304.8 meters) above sea level; and also will decrease about 1 percent for each 6 °C (10 °F) above 16 °C (60 °F).

4 of 5

PowerPact™ System - 7.5 kW



Transfer Switch Features

- Electrically operated, mechanically-held contacts for fast, positive connections.
- Rated for all classes of load, 100% equipment rated, both inductive and resistive.
- 2-pole, 240 VAC contactors.
- 60 millisecond transfer time.
- NEMA 1 (indoor rated) enclosure is standard.
- Multi listed for use with 1" standard, tandem, GFCI and AFCI breakers from Siemens, Murray, Eaton, and Square D for the most flexible and cost effective install.
- Flush mountable.


Model	G006998-1
No. of Poles	2
Current Rating (Amps)	50
Voltage	120/240 1Ø
Utility Voltage Monitor (Fixed)* —Pick-up —Dropout	80% 65%
Return to Utility*	approx. 15 sec
Exerciser weekly for 12 minutes*	Standard
UL Listed	Standard
Total of Pre-wired Circuits No. 15 A 120 V No. 20 A 120 V No. 20 A 240 V No. 30 A 240 V No. 30 A 240 V No. 40 A 240 V No. 50 A 240 V	8 5 1 - 1 -
Tandem Breaker Capability	8 spaces
Circuit Breaker Protected Available RMS Symmetrical Fault Current @ 240 Vols	10,000
Weight (Lb/Kg)	20/9.1
Installation whips included	No

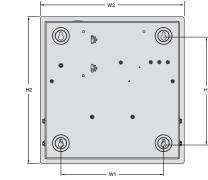
^{*}Function of Controller

Dimensions

	Mechanical Dimensions				
	Height		Width		Danilla
	H1	H2	W1	W2	Depth
in	11.5	14.8	11	14.4	4
mm	292	375	280	366	100

Wire Ranges		
Neutral Lug	Ground Lug	
2/0 - #14	2/0 - #14	





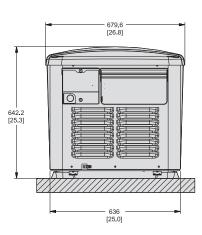
GENERAC® available accessories

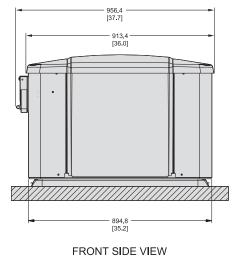
PowerPact™ System - 7.5 kW

Model #	Product	Description
G007005-0	Wi-Fi LP Fuel Level Monitor	The Wi-Fi enabled LP fuel level monitor provides constant monitoring of the connected LP fuel tank. Monitoring the LP tank's fuel level is an important step in making sure your generator is ready to run during an unexpected power failure. Status alerts are available through a free application to notify when your LP tank is in need of a refill.
G006808-1	Cold Weather Kit	The cold weather kit is required for PowerPact units installed in regions where the temperature regularly falls below 32 °F (0 °C).
G006806-0	Scheduled Maintenance Kit	Generac's scheduled maintenance kits provide all the hardware necessary to perform complete routine maintenance on a Generac automatic standby generator.
G005703-0	Paint Kit	If the generator enclosure is scratched or damaged, it is important to touch-up the paint to protect from future corrosion. The paint kit includes the necessary paint to properly maintain or touch-up a generator enclosure.
G006664-0	Local Wireless Remote	Completely wireless and battery powered, Generac's wireless remote monitor provides you with instant status information without ever leaving the house.

dimensions & UPCs

Dimensions shown are approximate. Refer to installation manual for exact dimensions. DO NOT USE THESE DIMENSIONS FOR INSTALLATION PURPOSES.





Model UPC G006998-1 696471074390

LEFT SIDE VIEW F

