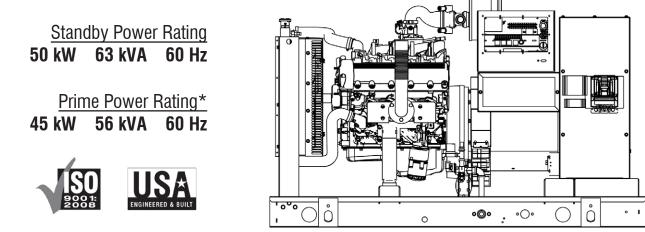




Industrial Spark-Ignited Generator Set

EPA Certified Stationary Emergency

5.4L



*EPA Certified Prime ratings are not available in the U.S. or its Territories

Codes and Standards

Generac products are designed to the following standards:

.(Y)us
_	_

UL2200, UL508, UL142, UL498



NFPA70, 99, 110, 37



NEC700, 701, 702, 708



ISO9001, 8528, 3046, 7637, Pluses #2b, 4



NEMA ICS10, MG1, 250, ICS6, AB1

ANSI C62.41 NSI American National Standards Institute



os Dpd IBC 2009, CBC 2010, IBC 2012, ASCE 7-05, ASCE 7-10, ICC-ES AC-156 (2012)

Powering Ahead

For over 50 years, Generac has led the industry with innovative design and superior manufacturing.

Generac ensures superior quality by designing and manufacturing most of its generator components, including alternators, enclosures and base tanks, control systems and communications software.

Generac's gensets utilize a wide variety of options, configurations and arrangements, allowing us to meet the standby power needs of practically every application.

Generac searched globally to ensure the most reliable engines power our generators. We choose only engines that have already been proven in heavy-duty industrial application under adverse conditions.

Generac is committed to ensuring our customers' service support continues after their generator purchase.

Image used for illustration purposes only

Standard Features

ENGINE SYSTEM

- General
- Oil Drain Extension
- Air Cleaner
- Fan Guard
- Stainless Steel flexible exhaust connection
- Critical Exhaust Silencer (enclosed only)
- Factory Filled Oil
- Radiator duct adapter (open set only)

Fuel System

- Primary and Secondary Fuel Shutoff
- Flexible Fuel Line NPT Connection

Cooling System

- Closed Coolant Recovery System
- UV/Ozone resistant hoses
- Factory-installed Radiator
- Radiator drain extension
- 50/50 Ethylene glycol antifreeze

Engine Electrical System

- Battery charging alternator
- Battery Cables
- Battery Tray
- Solenoid activated starter motor
- Rubber-booted engine electrical connections

CONTROL SYSTEM



Control Panel

- Digital H Control Panel Dual 4x20 Display
- Programmable Crank Limiter
- 7-Day Programmable Exerciser
- Special Applications Programmable PLC
- RS-232/485
- All-Phase Sensing DVR
- Full System Status
- Utility Monitoring
- Low Fuel Pressure Indication
- 2-Wire Start Compatible
- Power Output (kW)
- Power Factor
- kW Hours, Total & Last Run

ALTERNATOR SYSTEM

- UL2200 GENprotect[™]
- Class H insulation material
- 2/3 Pitch
- Skewed Stator
- Brushless Excitation
- Sealed Bearings
- Amortisseur winding
- Full load capacity alternator

GENERATOR SET

- Internal Genset Vibration Isolation
- Separation of circuits high/low voltage
- Separation of circuits multiple breakers
- Wrapped Exhaust Piping
- Standard Factory Testing
- 2 Year Limited Warranty (Standby rated Units)
- 1 Year Warranty (Prime rated units)
- Silencer mounted in the discharge hood (enclosed only)

ENCLOSURE (if selected)

GENERAC

- Rust-proof fasteners with nylon washers to protect finish
- High performance sound-absorbing material

INDUSTRIAL

- Gasketed doors
- Stamped air-intake louvers
- Air discharge hoods for radiator-upward pointing
- Stainless steel lift off door hinges
- Stainless steel lockable handles
- Rhino Coat[™] Textured polyester powder coat

- Real/Reactive/Apparent Power
- All Phase AC Voltage
- All Phase Currents
- Oil Pressure
- Coolant Temperature
- Coolant Level
- Engine Speed
- Battery Voltage
- Frequency
- Date/Time Fault History (Event Log)
- Isochronous Governor Control
- Waterproof/sealed Connectors
- Audible Alarms and Shutdowns
- Not in Auto (Flashing Light)
- Auto/Off/Manual Switch
- E-Stop (Red Mushroom-Type)
- NFPA110 Level I and II (Programmable)
- Customizable Alarms, Warnings, and Events
- Modbus protocol
- Predictive Maintenance algorithm
- Sealed Boards
- Password parameter adjustment protection

- Single point ground
- 15 channel data logging
- 0.2 msec high speed data logging
- Alarm information automatically comes up on the display

Alarms

- Oil Pressure (Pre-programmable Low Pressure Shutdown)
- Coolant Temperature (Pre-programmed High Temp Shutdown)
- Coolant Level (Pre-programmed Low Level Shutdown)

Engine Speed (Pre-programmed Over speed

Alarms & warnings time and date stamped

Alarms & warnings for transient and steady

Alarms and warnings spelled out (no alarm

Snap shots of key operation parameters

Low Fuel Pressure Alarm

Battery Voltage Warning

during alarms & warnings

Shutdown)

state conditions

codes)

Configurable Options

ENGINE SYSTEM

General

- Engine Block Heater
- Oil Heater
- Air Filter Restriction Indicator
- Stone Guard (Open Set Only)
- O Critical Exhaust Silencer (Open Set Only / Standard on Ultra Low Emissions Option)

Engine Electrical System

- 10A UL battery charger
- 2.5A UL battery charger
- Battery Warmer

ALTERNATOR SYSTEM

- Alternator Upsizing
- Anti-Condensation Heater
- Tropical coating
- Permanent Magnet Excitation \bigcirc

CONTROL SYSTEM

- 21-Light Remote Annunciator
- Remote Relay Panel (8 or 16)
- Oil Temperature Sender with Indication Alarm

- **GENERATOR SET**
- Gen-Link Communications Software (English Only)
- Extended Factory Testing (3 Phase Only) Ο
- IBC Seismic Certification \bigcirc
- Ο 8 Position Load Center
- O 2 Year Extended Warranty
- 5 Year Warranty
- 5 Year Extended Warranty

- Level 1 Sound Attenuation
- Level 2 Sound Attenuation
- Steel Enclosure \bigcirc
- Aluminum Enclosure
- 150 MPH Wind Kit
- 120 VAC Enclosure Lighting Kit Ο
- AC/DC Enclosure Lighting Kit Ο
- O Door Alarm Switch

CIRCUIT BREAKER OPTIONS

- Main Line Circuit Breaker
- 2nd Main Line Circuit Breaker
- Ο Shunt Trip and Auxiliary Contact
- Ο Electronic Trip Breakers

ENCLOSURE

Standard Enclosure

GENERAC

- \bigcirc
- 12 VDC Enclosure Lighting Kit

Remote E-Stop (Break Glass-Type, Surface

Remote E-Stop (Red Mushroom-Type,

Remote E-Stop (Red Mushroom-Type,

O Remote Communication - Modem

- Remote Communication Ethernet \bigcirc
- Ο 10A Run Relay
- Ο Ground fault indication and protection functions

Engineered Options

ENGINE SYSTEM

- Coolant heater ball valves
- Fluid containment pans

ALTERNATOR SYSTEM

○ 3rd Breaker Systems

GENERATOR SET

Ο

 \bigcirc

 \bigcirc

Mount)

Surface Mount)

Flush Mount)

 Special Testing Battery Box

ENCLOSURE

- Motorized Dampers
- **Enclosure Ambient Heaters** \cap

CONTROL SYSTEM

- Spare inputs (x4) / outputs (x4) H Panel Only
- Battery Disconnect Switch

Rating Definitions

Standby - Applicable for a varying emergency load for the duration of a utility power outage with no overload capability. Prime – Applicable for supplying power to a varying load in lieu of utility for an unlimited amount of running time. A 10% overload capacity is available for 1 out of every 12 hours. The Prime Power option is only available on International applications.

Power ratings in accordance with ISO 8528-1, Second Edition dated 2005-06-01, definitions for Prime Power (PRP) and Emergency Standby Power (ESP).

INDUSTRIAL

GENERAC INDUSTRIAL

application and engineering data

ENGINE SPECIFICATIONS

<u>General</u>

<u>ueneral</u>			
Make	Generac		
Cylinder #	8		
Туре	V		
Displacement - L (Cu In)	5.4 (329.53)		
Bore - mm (in)	90.17 (3.55)		
Stroke - mm (in)	105.92 (4.17)		
Compression Ratio	9:1		
Intake Air Method	Naturally Aspirated		
Number of Main Bearings	4		
Connecting Rods	Forged		
Cylinder Head	Aluminum		
Cylinder Liners	No		
Ignition	Single Fire		
Pistons	Aluminum Alloy		
Crankshaft	Nodular Iron		
Lifter Type	Hydraulic		
Intake Valve Material	Steel Alloy		
Exhaust Valve Material	Hardened Steel		
Hardened Valve Seats	Yes		

Engine Governing

Governor	Electronic			
Frequency Regulation (Steady State)	+/- 0.25%			

Lubrication System

Oil Pump Type	Gear			
Oil Filter Type	Full-flow spin-on cartridge			
Crankcase Capacity - L (qts)	5.7 (6)			

<u>Cooling System</u>

Cooling System Type	Pressurized Closed Recovery			
Water Pump Flow - gpm (Ipm)	38 (144)			
Fan Type	Pusher			
Fan Speed (rpm)	2143			
Fan Diameter mm (in)	508 (20)			
Coolant Heater Wattage	1500			
Coolant Heater Standard Voltage	120 V			

Fuel System

Fuel Type	Natural Gas, Propane Vapor
Carburetor	Down Draft
Secondary Fuel Regulator	Standard
Fuel Shut Off Solenoid	Standard
Operating Fuel Pressure	8" - 14" H20

Engine Electrical System

System Voltage	12 VDC
Battery Charging Alternator	Standard
Battery Size	See Battery Index 0161970SBY
Battery Voltage	12 VDC
Ground Polarity	Negative

ALTERNATOR SPECIFICATIONS

]			
Standard Model	390			
Poles	4			
Field Type	Revolving			
Insulation Class - Rotor	Н			
Insulation Class - Stator	Н			
Total Harmonic Distortion	<5%			
Telephone Interference Factor (TIF)	<50			
Standard Excitation	Brushless			
Bearings	Sealed Ball			
Coupling	Flexibile Disc			
Prototype Short Circuit Test	Yes			

Voltage Regulator Type	Full Digital
Number of Sensed Phases	All
Regulation Accuracy (Steady State)	+/- 0.25%

operating data

POWER RATINGS

		Natural Gas	Propane Vapor		
Single-Phase 120/240 VAC @1.0pf	50 kW	Amps: 208	50 kW	Amps: 208	
Three-Phase 120/208 VAC @0.8pf	50 kW	Amps: 173	50 kW	Amps: 173	
Three-Phase 120/240 VAC @0.8pf	50 kW	Amps: 150	50 kW	Amps: 150	
Three-Phase 277/480 VAC @0.8pf	50 kW	Amps: 75	50 kW	Amps: 75	
Three-Phase 346/600 VAC @0.8pf	50 kW	Amps: 60	50 kW	Amps: 60	

STARTING CAPABILITIES (sKVA)

	sKVA vs. Voltage Dip												
		480 VAC								208/24	10 VAC		
Alternator	kW	10%	15%	20%	25%	30%	35%	10%	15%	20%	25%	30%	35%
Standard	50	34	52	69	86	103	120	26	39	52	65	77	90
Upsize 1	60	42	63	83	104	125	146	32	47	62	78	94	110

FUEL CONSUMPTION RATES*

Natural Gas – ft³/hr (m³/hr)					
Percent Load	Standby				
25%	308 (8.7)				
50%	527 (14.9)				
75%	712 (20.2)				
100%	879 (24.9)				

Propane Vapor – ft³/hr (m³/hr)		
Percent Load	Standby	
25%	102.6 (2.9)	
50%	175.9 (5.0)	
75%	237.5 (6.7)	
100%	293.2 (8.3)	

*Fuel supply installation must accommodate fuel consumption rates at 100% load.

COOLING

		Standby
Air Flow (inlet air combustion and radiator)	ft³/min (m³/min)	2470 (70.0)
Coolant Flow per Minute	gpm (lpm)	38 (144)
Coolant System Capacity	gal (L)	3 (11.36)
Heat Rejection to Coolant	BTU/hr	200,000
Max. Operating Air Temp on Radiator	°F (°C)	122 (50)
Max. Operating Ambient Temperature (before derate)	°F (°C)	104 (40)
Maximum Radiator Backpressure	in H ₂ 0	0.5

COMBUSTION AIR REQUIREMENTS

Flow at Rated Power cfm (m3/min)

115 (3.3)

EXHAUST

Standby

ENGINE

		Standby
Rated Engine Speed	rpm	1800
Horsepower at Rated kW**	hp	80
Piston Speed	ft/min (m/min)	1251 (381)
BMEP	psi	107

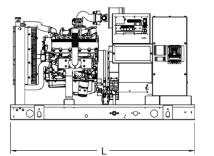
	Standby
cfm (m³/min)	357 (10.1)
inHg	1.5
°F (°C)	1100 (593)
in	2.5" I.D. Flex (No muffler)
	inHg ºF (°C)

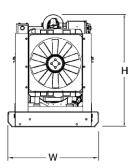
** Refer to "Emissions Data Sheet" for maximum bHP for EPA and SCAQMD permitting purposes.

Deration – Operational characteristics consider maximum ambient conditions. Derate factors may apply under atypical site conditions. Please consult a Generac Power Systems Industrial Dealer for additional details. All performance ratings in accordance with ISO3046, BS5514, ISO8528 and DIN6271 standards.

GENERAC[®] INDUSTRIAL

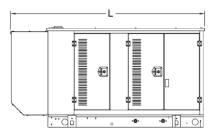
dimensions and weights

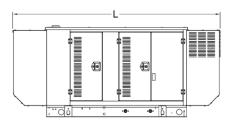


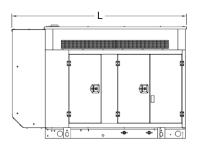


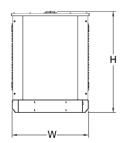
OPEN SET (Includes Exhaust Flex)

•	,
L x W x H in (mm)	76 (1930) x 37.4 (949.9) x 47 (1193.8)
Weight lbs (kg)	1575 (714)



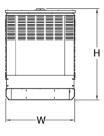






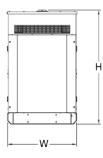
STANDARD ENCLOSURE			
L x W x H in (mm)	94.8 (2408.9) x 38 (965.1) x 49.5 (

L x W x H in (mm)	94.8 (2408.9) x 38 (965.1) x 49.5 (1258.1)
Weight Ibs (kg)	Steel: 2100 (952) Aluminum: 1754 (795)



LEVEL 1 ACOUSTIC ENCLOSURE

L x W x H in (mm)	112.5 (2857.1) x 38 (965.1) x 49.5 (1258.1)
Weight Ibs (kg)	Steel: 2140 (970) Aluminum: 1767 (801)



LEVEL 2 ACOUSTIC ENCLOSURE

L x W x H in (mm)	94.8 (2407) x 38 (965.1) x 62 (1573.9)
Weight Ibs (kg)	Steel: 2328 (1056) Aluminum: 1831 (830)

YOUR FACTORY RECOGNIZED GENERAC INDUSTRIAL DEALER	

Specification characteristics may change without notice. Please consult a Generac Power Systems Industrial Dealer for detailed installation drawings.

Generac Power Systems, Inc. • S45 W29290 HWY. 59, Waukesha, WI 53189 • generac.com ©2013 Generac Power Systems, Inc. All rights reserved. All specifications are subject to change without notice. Part No. 0K4284-B / Printed in U.S.A. 10/22/13